

ESP-01M WIFI MODULE VO



# **ESP-01M** Datasheet

# **Version** V0 **Copyright** ©2018

Copyright © 2018 Shenzhen Ai-Thinker Technology Co., Ltd All Rights Reserved

#### **Disclaimer and Copyright Notice**

Information in this document, including URL references, is subject to change without notice.

THIS DOCUMENT IS PROVIDED AS IS WITH NO WARRANTIES WHATSOEVER, INCLUDING ANY WARRANTY OF MERCHANTABILITY, NON-INFRINGEMENT, FITNESS FOR ANY PARTICULAR PURPOSE, OR ANY WARRANTY OTHERWISE ARISING OUT OF ANY PROPOSAL, SPECIFICATION OR SAMPLE.

All liability, including liability for infringement of any proprietary rights, relating to use of information in this document is disclaimed. No licenses express or implied, by estoppel or otherwise, to any intellectual property rights are granted herein.

The test data obtained in this paper are all tested by Ai-Thinker lab, and the actual results may be slightly different.

The Wi-Fi Alliance Member logo is a trademark of the Wi-Fi Alliance. The Bluetooth logo is a registered trademark of Bluetooth SIG.

All trade names, trademarks and registered trademarks mentioned in this document are property of their respective owners, and are hereby acknowledged.

The final interpretation is owned by Shenzhen Ai-Thinker Technology Co., Ltd.

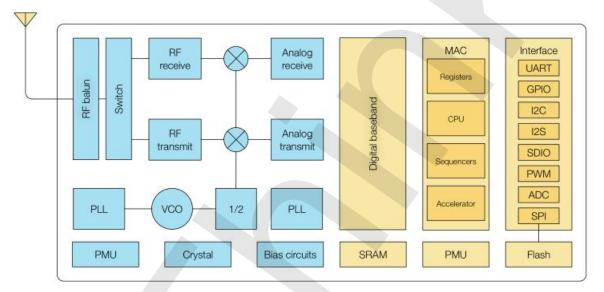


#### 1. Product overview

The ESP-01M WiFi module was developed by Ai-Thinker Technology. The core processor ESP8285 integrates the industry-leading Tensilica L106 ultra-low-power 32-bit micro MCU in a small package with 16-bit Lite mode, clocked at Supports 80 MHz and 160 MHz, supports RTOS, and integrates Wi-Fi MAC/BB/RF/PA/LNA.

The ESP-01M WiFi module supports the standard IEEE802.11 b/g/n protocol, a complete TCP/IP protocol stack. Users can use this module to add networking capabilities to existing devices or to build separate network controllers.

The ESP8285 is a high-performance wireless SOC that offers maximum utility at the lowest cost and unlimited possibilities for embedding WiFi functionality into other systems.



The ESP8285 is a complete and self-contained WiFi network solution that can operate independently or as a slave running on other host MCUs. The ESP8285 is capable of booting directly from an external flash memory when it is powered by an application and is the only application processor in the device. The built-in cache helps improve system performance and reduce memory requirements.


In another case, the ESP8285 is responsible for wireless Internet access. When it comes to the task of the WiFi adapter, it can be added to any micro controller-based design. The connection is simple and easy, just by SPI / SDIO interface or I2C / UART port. Just fine.

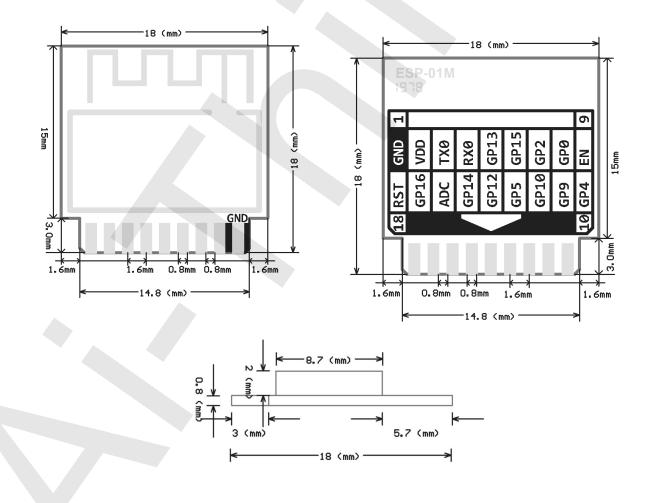
The ESP8285's powerful on-chip processing and storage capabilities allow it to integrate sensors and other application-specific devices through the GPIO port, minimizing system resources during minimal up-front development and operation.



ESP-01M WIFI MODULE VO

#### Appearance size





Copyright © 2018 Shenzhen Ai-Thinker Technology Co., Ltd All Rights Reserved





#### Features

- The smallest 802.11b/g/n Wi-Fi SOC module
- Low power 32-bit CPU, can also serve as the application processor
- Up to 160MHz clock speed
- Built-in 10 bit high precision ADC
- Supports UART/GPIO/IIC/PWM/ADC
- SMD-18 package for easy welding
- Integrated Wi-Fi MAC/BB/RF/PA/LNA
- Support multiple sleep patterns. Deep sleep current as low as 20uA
- UART baud rate up to 4Mbps
- Embedded LWIP protocol stack
- Supports STA/AP/STA + AP operation mode
- Support Smart Config/AirKiss technology
- Supports remote firmware upgrade (FOTA)
- General AT commands can be used quickly
- Support for the two development, integration of windows, Linux development environment



# Product Specification

Ta	ble1.1 Product Specification Description
Module Model	ESP-01M
Package	SMD18
Size	18*18*2.8 mm (±0.2mm)
Certification	NONE
SPI Flash	Chip built-in 1MBflash
Interface	UART/GPIO/ADC/PWM
IO Port	11
UART Baud rate	Support 300 ~ 4608000 bps , Default 115200 bps
Frequency Range	2412 ~ 2484MHz
Antenna	PCB Antenna
Transmit Power	802.11b: 16±2 dBm (@11Mbps) 802.11g: 14±2 dBm (@54Mbps) 802.11n: 13±2 dBm (@HT20, MCS7)
Receiving Sensitivity	CCK, 1 Mbps : -90dBm CCK, 11 Mbps: -85dBm 6 Mbps (1/2 BPSK): -88dBm 54 Mbps (3/4 64-QAM): -70dBm HT20, MCS7 (65 Mbps, 72.2 Mbps): -67dBm
	Continuous Transmission=>Average: ~71mA, Peak: 500mA
Power	Modem Sleep: ~20mA
(Typical Values)	Light Sleep: ~2mA Deep Sleep: ~0.02mA
Socurity	WEP/WPA-PSK/WPA2-PSK
Security	
Power Supply Operating	Voltage 3.0V ~ 3.6V, Typical 3.3V, Current >500mA
Temperature	-20 °C ~ 85 °C
Storage Environment	-40 °C ~ 85 °C , < 90%RH

Table1.1 Pro	oduct Speci	fication D	escription
--------------	-------------	------------	------------



## 2. Pin Definition

The ESP-01M module leads to 18 pins.

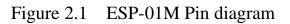


Image: Normal and the state of the	H 0		ES 19
RST GP16 ADC GP14 GP12 GP2 GP10 GP10 GP4 GP4		Η	Ч
		GND	GND
	R5T GP16 ADC GP14 GP12 GP2 GP3 GP9 GP9	RST GD16	RST
	10	18	18

Table 2.2 Pin function description

No.	Pin Name	Functional Description
1	GND	GND
2	VDD	Module power supply pin, Voltage 3.0V ~ 3.6V
3	ТХО	UART0_TXD; GPIO1
4	RX0	UART0_RXD; GPIO3
5	IO13	GPIO13; HSPI_MOSI; UART0_CTS
6	IO15	GPIO15; MTDO; HSPICS; UART0_RTS
7	102	GPIO2; UART1_TXD
8	100	GPIO0;HSPI_MISO;I2SI_DATA

Copyright © 2018 Shenzhen Ai-Thinker Technology Co., Ltd All Rights Reserved



9	EN	Chip Enabled Pin, Active High
10	IO4	GPIO4
11	IO9	GPIO9
12	IO10	GPIO10
13	105	GPIO5;IR_R
14	IO12	GPIO12; HSPI_MISO
15	IO14	GPIO14; HSPI_CLK
16	ADC	AD conversion, Input voltage range 0~1V, the value range
		is 0~1024.
17	IO16	Connect with RST pin to wake up Deep Sleep
18	RST	Reset Pin, Active Low

 Table 2.3
 Description of the ESP series module boot mode

Mode	CH_PD(EN)	RST	GPIO15	GPIO0	GPIO2	TXD0
Download mode	high	high	low	low	high	high
Running mode	high	high	low	high	high	high

Notes: Some of the pins inside the module have been pulled or pulled down,

please refer to the schematic diagram.



# 3. Electrical Characteristics

#### **Electrical Characteristics**

Pa	rameter	Symbol	Min	Тур	Max	Unit
	Storage nperature	-		Normal	85	°C
	perating nperature	-	-20	20	85	°C
Maximum soldering temperature		IPC/JEDEC J-STD-020	-	-	260	°C
Supply voltage		VDD	2.7	3.3	3.6	V
	$V_{IL}/V_{IH}$	-	-0.3/0.75VIO	-	0.25VIO/3.6	V
I/O	Vol/Voh	-	N/0.8VIO	-	0.1VIO/N	V
	I <sub>MAX</sub>	-	<u>·</u>	-	12	V



# Wi-Fi Radio

Description	Min	Тур	Max	Unit
Input frequency	2400	-	2483.5	MHz
Input reflection	-	-	-10	dB
Output Power				
PA output power at 72.2 Mbps	15.5	16.5	17.5	dBm
PA output power in 11b mode	19.5	20.5	21.5	dBm
Sensitivity				
CCK, 1 Mbps		-90		dBm
CCK, 11 Mbps		-85		dBm
6 Mbps (1/2 BPSK)		-88		dBm
54 Mbps (3/4 64-QAM)		-70		dBm
HT20, MCS7 (65Mbps,72.2 Mbps)		-67		dBm
Adjacent channel rejection				
OFDM, 6 Mbps		37		dB
OFDM, 54 Mbps		21		dB
HT20, MCS0		37		dB
HT20, MCS7		20		dB



#### **Power Consumption**

The following power consumption data were obtained from the tests with a 3.3V power supply and a voltage stabilizer, in 25°C ambient temperature. All data are based on 50% duty cycle in continuous transmission mode.

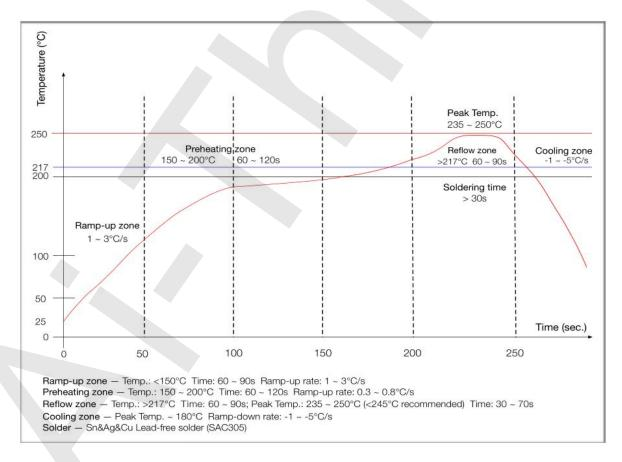
Modes	Min	Тур	Max	Unit
Tx 802.11b, CCK 11Mbps, POUT=+17dBm	-	170	-	mA
Tx 802.11g, OFDM 54Mbps, POUT =+15dBm	-	140	-	mA
Tx 802.11n, MCS7, POUT =+13dBm	-	120	-	mA
Rx 802.11b, 1024 bytes packet length , -80 dBm		50	-	mA
Rx 802.11g, 1024 bytes packet length , -70 dBm	-	56	-	mA
Rx 802.11n, 1024 bytes packet length , -65 dBm	-	56	-	mA
Modem-sleep1	-	20	-	mA
Light-sleep@	-	2	-	mA
Deep-sleep3	-	20	-	uA
Power Off	-	0.5	-	uA

#### Notes:

Modem-sleep is used when such applications as PWM or I2S require the CPU to be working. In cases where Wi-Fi connectivity is maintained and data transmission is not required, the Wi-Fi Modem circuit can be shut down to save power, according to 802.11 standards (such as U-APSD). For example, in DTIM3,when ESP8285EX sleeps for 300 ms and wakes up for 3 ms to receive Beacon packages from AP, the overall average current consumption is about 20 mA.



- Light-sleep is used for applications whose CPU may be suspended, such as Wi-Fi switch. In cases where Wi-Fi connectivity is maintained and data transmission is not required, Wi-Fi Modem circuit and CPU can be shut down to save power, according to 802.11 standards (such as U-APSD). For example, in DTIM3, when ESP8285EX sleeps for 300 ms and wakes up for 3 ms to receive Beacon packages from AP, the overall average current consumption is about 2 mA.
- Deep-sleep is for applications that do not require Wi-Fi connectivity and only transmit data over long time lags, e.g., a temperature sensor that measures temperature every 100s. For example, when ESP8285EX sleeps for 300s then wakes up to connect to AP (taking about 0.3 ~ 1s), the overall average current consumption is far less than 1 mA. The current consumption of 20 µ A was obtained at the voltage of 2.5V.

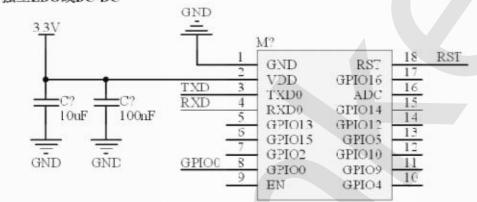


#### 4. Reflow Profile

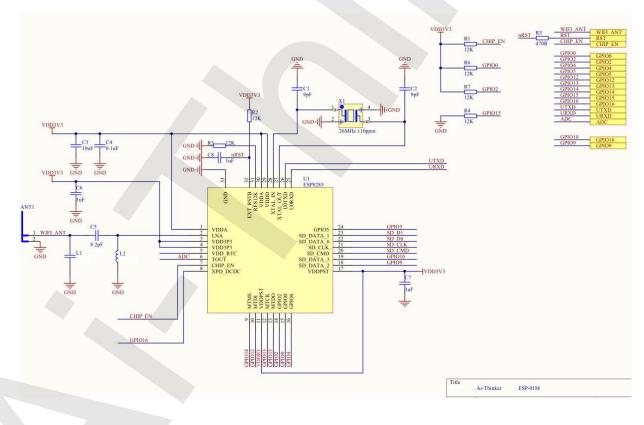


## 5. Application circuit

电压3.3V,电流至少500mA 最好使用独立LDO或DC-DC



#### 6. Schematics





# 7. Packaging information

L L L 5 LVV S IIIIIII 5 ξ 55 LL Ē Ξ E 5 Ş ξ 5 5 S 5 S 5 لمملا Z 5 S 

ESP01M packaging information is shown as shown in the picture.



#### 8. Contact Us

Official website : <u>https://www.ai-thinker.com</u>

- **Develop Wiki** : <u>http://wiki.ai-thinker.com</u>
- Official forum : <u>http://bbs.ai-thinker.com</u>

Official forum : <u>https://anxinke.taobao.com</u>

Business cooperation : <a href="mailto:sales@aithinker.com">sales@aithinker.com</a>

Technical support : <a href="mailto:support@aithinker.com">support@aithinker.com</a>

**Telephone** : 0755-29162996



**Company Address** : 7/F, Fengze Building B, Huafeng Industrial Park 2th, Hangkong street, Xixiang Raod, Baoan, Shenzhen China.